

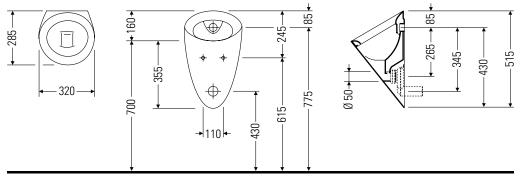
Starck 1

Urinal Montageanleitung **Mounting instructions** Urinal Notice de montage Urinoir Montagehandleiding Urinoir Instrucciones de montaje Urinario Istruzioni di montaggio Orinatoio Instruções de montagem Urinol Monteringsvejledning Urinal Urinaali **Asennusohje** Monteringsanvisning Urinal Monteringsanvisning Urinoar Pissuaar Paigaldusjuhend Pisuar Instrukcja montażu Инструкция по монтажу Писсуар Montážní návod Urinál Návod na montáž Pisoár Szerelési útmutató Piszoár Upute za montažu Pisoar Instrucțiuni de instalare Urinal Navodila za montažo Pisoar Ръководство за монтаж Писоар Montāžas instrukcija Pisuārs Montavimo instrukcija **Pisuaras** Montaj kılavuzu Pisuar 安装说明 小便器 설치 설명서 소변기 取り付け説明書 小便器 دليل التركيب مبولة

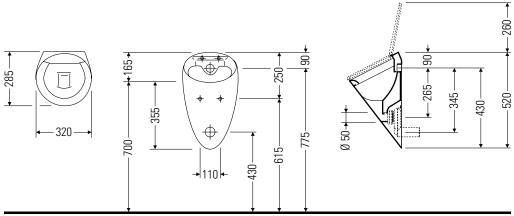
083432..00, # 083432..07, # 083432..92

083532..00, # 083532..07, # 083532..92





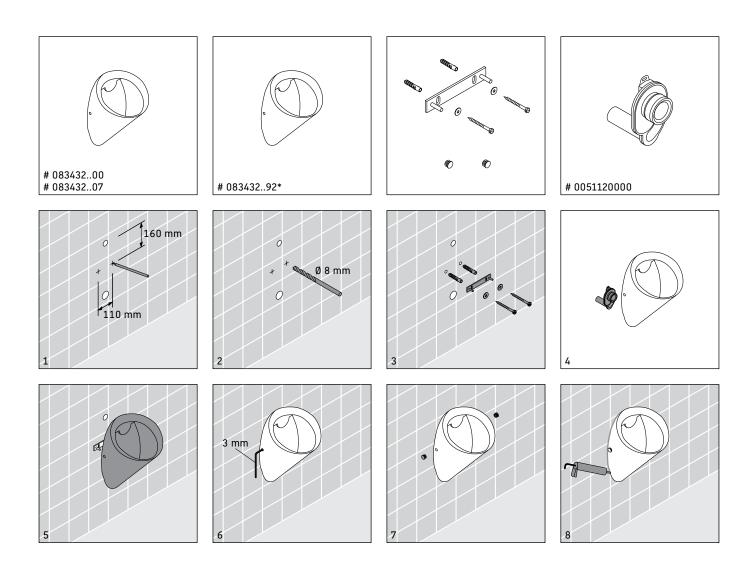
083432..00 / # 083432..07 / # 083432..92



083532..00 / # 083532..07 / # 083532..92





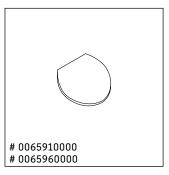


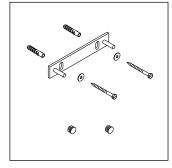
Duravit AG Werderstr. 36 78132 Hornberg Germany Phone +49 78 33 70 0 Fax +49 78 33 70 289 info@duravit.de www.duravit.de

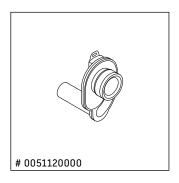


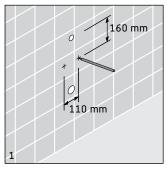


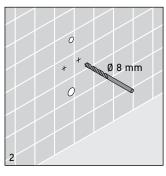


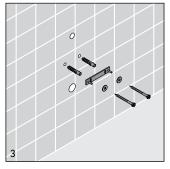




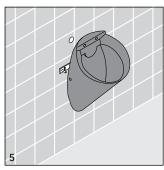


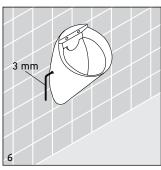


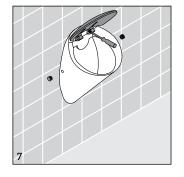


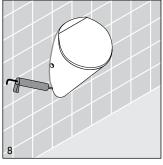












^{*}to be installed only with a WaterSense labeled flush valve with the same flush rating